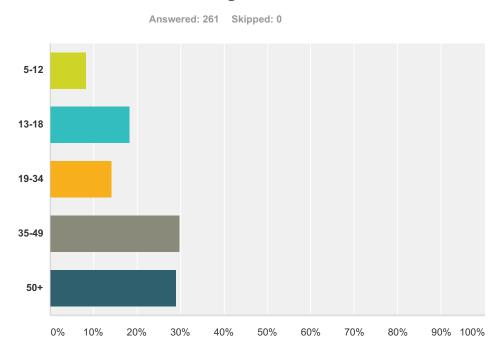


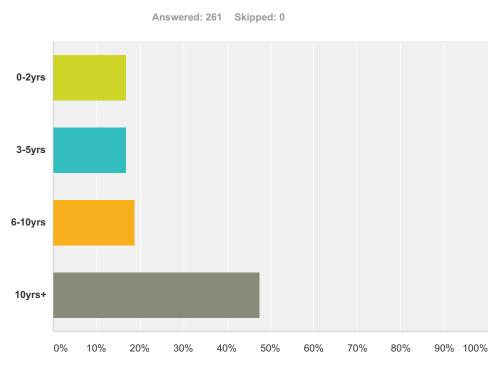
Q1 Gender

Answer Choices	Responses	
Male	45.21%	118
Female	54.79%	143
Total		261



Q2 Age

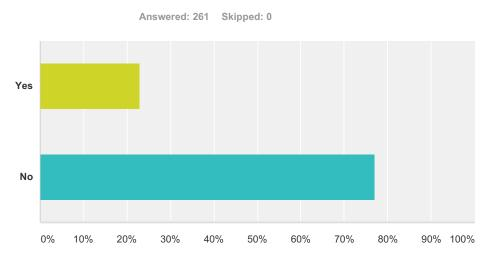
Answer Choices	Responses	
5-12	8.43%	22
13-18	18.39%	48
19-34	14.18%	37
35-49	29.89%	78
50+	29.12%	76
Total		261



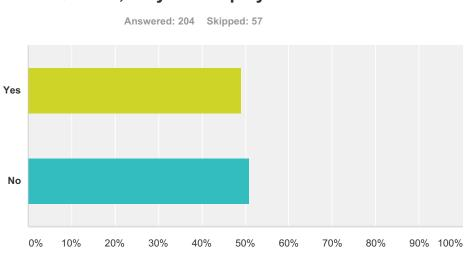
Q3 How long have you played tennis for?

Answer Choices	Responses	
0-2yrs	16.86%	44
3-5yrs	16.86%	44
6-10yrs	18.77%	49
10yrs+	47.51%	124
Total		261

Q4 Are you currently a member of a tennis club?



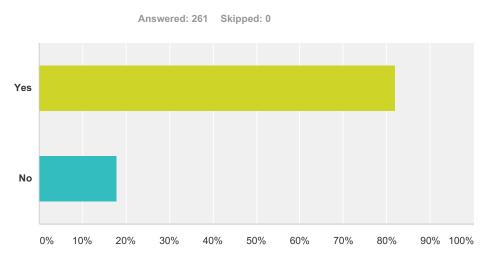
Answer Choices	Responses	
Yes	22.99%	60
No	77.01%	201
Total		261



Q5 If no, do you still play tennis?

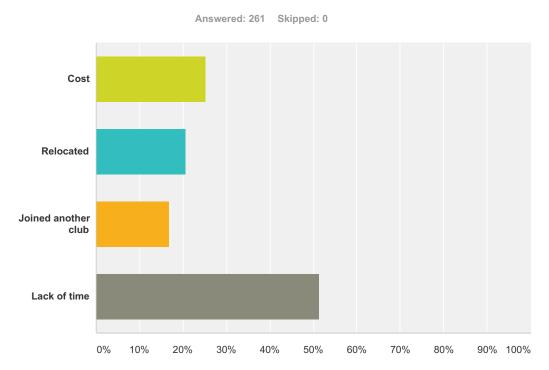
Answer Choices	Responses
Yes	49.02% 100
No	50.98% 104
Total	204

Q6 Would you be interested in tennis clubs offering a casual pay and play option to non members?



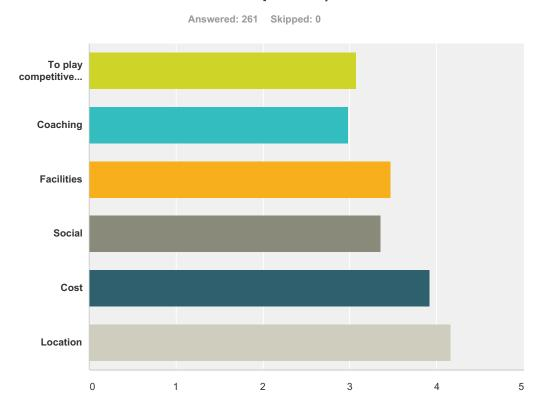
Answer Choices	Responses	
Yes	81.99%	214
No	18.01%	47
Total		261

Q7 We understand that you were previously a member of a tennis club. Why did you leave this club?



Answer Choices	Responses
Cost	25.29% 66
Relocated	20.69% 54
Joined another club	16.86% 44
Lack of time	51.34% 134
Total Respondents: 261	

Q8 Rank the following reasons in order of importance if you were considering rejoining a tennis club (rank in order 1-6, 1 is most important):



	1	2	3	4	5	6	Total	Average Ranking
To play competitive tennis	20.31%	11.11%	10.73%	6.51%	16.86%	34.48%		
	53	29	28	17	44	90	261	3.08
Coaching	12.26%	12.26%	11.88%	15.71%	21.46%	26.44%		
	32	32	31	41	56	69	261	2.99
Facilities	7.28%	13.41%	26.44%	27.59%	22.99%	2.30%		
	19	35	69	72	60	6	261	3.48
Social	14.56%	16.09%	12.64%	20.69%	19.92%	16.09%		
	38	42	33	54	52	42	261	3.3
Cost	19.92%	25.29%	15.33%	18.01%	10.73%	10.73%		
	52	66	40	47	28	28	261	3.93
Location	25.67%	21.84%	22.99%	11.49%	8.05%	9.96%		
	67	57	60	30	21	26	261	4.1